### **MORNSUN®**

### 90W, AC/DC converter

EN61558-



### **FEATURES**

- Wide input voltage range: 80 305VAC/110 430VDC
- ullet Operating ambient temperature range: -40°C to +85°C
- High I/O isolation test voltage up to 4200VAC
- Up to 93% efficiency
- No-load power consumption < 0.21W</li>
- Compact size, high power density
- Output short circuit, over-current, over-voltage protection
- 4000m altitude application
- Plastic case meets UL94V-0 flammability
- OVC III (meet EN62368-1, EN61558-1, 2000m altitude)

LD90-23BxxR2 series AC-DC converters is one of Mornsun's new generation compact size power converter. The feature ultra-wide AC input and at the same time accepts DC input voltage, low power consumption, low ripple & noise, high efficiency, high reliability and reinforced isolation. It offers good EMC performance compliant to IEC/EN61000-4 and CISPR32/EN55032 and meets UL/IEC/EN/BS EN62368, IEC/EN60335, EN61558 standards. The converters are widely used in industrial, power, home appliances, instrumentation, communication and civil applications. For extremely harsh EMC environment, we recommend using the application circuit show in Design Reference of this datasheet.

Selection	Guide				
Certification	Part No.*	Output Power	Nominal Output Voltage and Current(Vo/Io)	Efficiency at 230VAC (%) Typ.	Capacitive Load (uF) Max.
	LD90-23B12R2	80.4W	12V/6700mA	92	6800
IEC/EN	LD90-23B15R2	85.05W	15V/5670mA	92.5	4500
IEC/EIN	LD90-23B24R2	00/4/	24V/3750mA	93	3000
	LD90-23B48R2	90W	48V/1875mA	93	470

Note: 1. \* Use suffix "A2S" for chassis mounting and suffix "A4S" for Din-Rail mounting.
2. The product picture is for reference only. For details, please refer to the actual product.

Input Specifications					
Item	Operating Conditions	Min.	Тур.	Max.	Unit
I	AC input	80		305	VAC
Input Voltage Range	DC input	110		430	VDC
Input Frequency		47		63	Hz
Input Current	115VAC	-		2	A
	230VAC	-		1.1	
Land Carried	115VAC	-	35		
Inrush Current	230VAC		65		
Leakage Current	277VAC/50Hz	0.25mA RMS Max.			
Built In Fuse			3.15A/300V, slow-blow		
Hot Plug			Unavailable		

Output Specifications						
Item	Operating Conditions		Min.	Тур.	Max.	Unit
Output Voltage Accuracy				±2		
Line Regulation	Full load	Full load		±0.5		%
Load Regulation	0% - 100% load	0% - 100% load		±1		
		12V/15V			120	mV
Ripple & Noise*	20MHz bandwidth	24V			200	
	(peak-to-peak value)	48V			240	
Temperature Coefficient				±0.02		%/℃
Stand-by Power Consumption					0.21	W

**MORNSUN®** 

MORNSUN Guangzhou Science & Technology Co., Ltd.

# AC/DC Converter LD90-23BxxR2 Series



Short Circuit Protection		Hic	Hiccup, continuous, self-recover				
Over-current Protection			≥110%lo, self-recover				
Over-voltage protection	12VDC output	\$	16VDC (Hice	ccup or clamp)			
	15VDC output	\$	25VDC (Hic	cup or clamp	up or clamp)		
	24VDC output	\$	≤35VDC (Hiccup or clamp)				
	48VDC output	\$	≤60VDC (Hiccup or clamp)				
Minimum Load		0			%		
Hold-up Time	115VAC input	-	10				
	230VAC input	-	30		ms		

Note: \* The "Tip and barrel method" is used for ripple and noise test, output parallel 10uF electrolytic capacitor and 1uF ceramic capacitor, please refer to AC-DC Converter Application Notes for specific information.

General S	pecifications						
Item		Operating Conditions	Min.	Тур.	Max.	Unit	
Isolation	Input-output	Electric Strength Test for 1min., leakage current <5mA	4200			VAC	
Insulation Resistance	Input - output	At 500VDC	100			ΜΩ	
Operating Temp	perature		-40		+85	°C	
Storage Tempe	rature		-40		+85		
Storage Humidi	ity				95	%RH	
Coldorina Toma	oreturo	Wave-soldering		260 ± 5°C; time: 5 - 10s			
Soldering Temperature		Manual-welding		360 ± 10°C;	time: 3 - 5s	ne: 5 - 10s	
Switching Frequ	jency			75	-	KHz	
		-40°C to -30°C	5.0				
		+50°C to +70°C	2.50			%/℃	
Power Derating	J	+70°C to +85°C	1.66				
		80VAC - 100VAC	1.0			%/VAC	
		2000m - 4000m	10.0			%/Km	
Safety Standard			safety appr	IEC/EN/BS EN62368-1, EN60335-1, EN61558-1 safety approved; Design refer to UL62368-1		61558-1	
Safety Class			CLASS II				
Vibration 10 - 500Hz, 2G 10min Each along X, Y, Z a			cycle, period	d for 60min			
MTBF			MIL-HDBK-2	17F <b>@25℃ &gt;</b> 5	600,000 h		

Mechanic	al Specifications	
Case Material		Black plastic, flame-retardant and heat-resistant (UL94V-0)
	Horizontal package	87.00 x 52.00 x 29.50 mm
	A2S chassis mounting	135.00 x 70.00 x 37.90 mm
	A4S Din-Rail mounting	137.00 x 70.00 x 42.40 mm
	Horizontal package	200g (Typ.)
Weight	A2S chassis mounting	280g (Typ.)
A4S Din-Rail mounting		350g (Typ.)
Cooling Method		Free air convection

Electromagnetic Compatibility (EMC)				
	CE	CISPR32/EN55032	CLASS B	
Emissions	RE	CISPR32/EN55032	CLASS B	
	Harmonic current	IEC/EN61000-3-2	CLASS A	
I	ESD	IEC/EN61000-4-2	Contact ±6KV/Air ±8KV	perf. Criteria A
Immunity	RS	IEC/EN61000-4-3	10V/m	perf. Criteria A

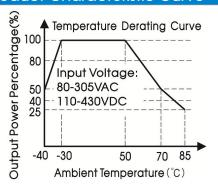
**MORNSUN**<sup>®</sup>

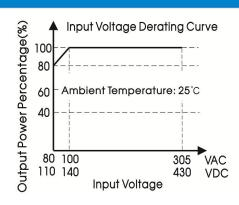
MORNSUN Guangzhou Science & Technology Co., Ltd.

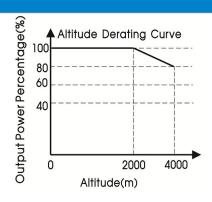


EFT	IEC/EN61000-4-4	±2KV	perf. Criteria A
	IEC/EN61000-4-5	line to line ±2KV	perf. Criteria A
Surge	IEC/EN61000-4-5	line to line ±2KV/ line to PE ±4KV (See Fig. 2 for recommended circuit)	perf. Criteria B
CS	IEC/EN61000-4-6	10Vr.m.s	perf. Criteria A
PFM	IEC/EN61000-4-8	30A/m	perf. Criteria A
Voltage dip, short interruption and voltage variation	IEC/EN61000-4-11	0%, 70%	perf. Criteria B

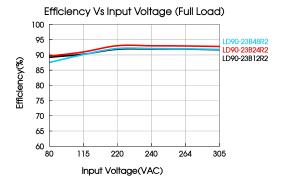
### **Product Characteristic Curve**

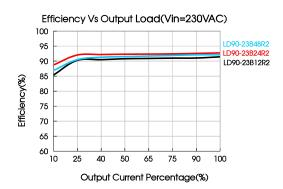






Note: ① With an AC input between 80-100VAC and a DC input between 110-140DC, the output power must be derated as per temperature derating curves; ② This product is suitable for applications using natural air cooling; for applications in closed environment please consult Mornsun FAE.





### Design Reference

### 1. Typical application

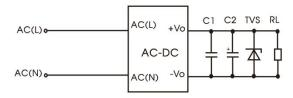


Fig. 1: Typical circuit diagram

Part No.	C1	C2	TVS
LD90-23B12R2		330uF/35V	SMBJ20A
LD90-23B15R2	1uF/100V	330uF/35V	SMBJ20A
LD90-23B24R2		200uF/35V	SMBJ30A
LD90-23B48R2		100/63V	SMBJ60A

### Output Filter Components:

We recommend using an electrolytic capacitor with high frequency, and low ESR rating for C2 (refer to manufacture's datasheet). Choose a Capacitor voltage rating with at least 20% margin, in other words not exceeding 80%. C1 is a ceramic capacitor used for filtering high-frequency noise and TVS is a recommended suppressor diode to protect the application in case of a converter failure.

### 2. EMC compliance recommended circuit


# MORNSUN P/N: FC-L03D2 AC(L) FUSE AC(L) +VO AC-DC AC(N) -VO AC(N) -VO

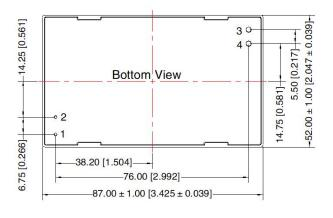
Fig. 2: EMC application circuit with higher requirements

Component	Recommended value
FUSE	6.3A/300V, slow-blow, required
MOV	S14K350
CY1/CY2	1nF/400VAC
CX	684K/310V
LCM	10mH, P/N: FL2D-30-103 (MORNSUN) is recommended

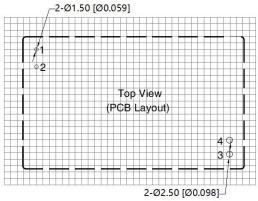
3. For additional information please refer to application notes on <a href="www.mornsun-power.com">www.mornsun-power.com</a>.

### Dimensions and Recommended Layout









Note: Grid 2.54\*2.54mm

Pin-Out			
Pin	Function		
1	AC(N)		
2	AC(L)		
3	+Vo		
4	-Vo		

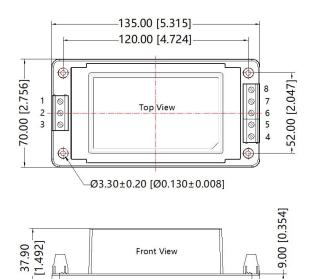
Note:

Unit: mm[inch]

Pin diameter tolerances:  $\pm 0.10[\pm 0.004]$ General tolerances:  $\pm 0.50[\pm 0.020]$ 

## **MORNSUN®**

### **A2S Dimensions**



### THIRD ANGLE PROJECTION

Pin-Out		
Pin	Mark	
1	AC(L)	
2	NC	
3	AC(N)	
4	+Vo	
5	-Vo	
6	NC	
7	NC	
8	NC	

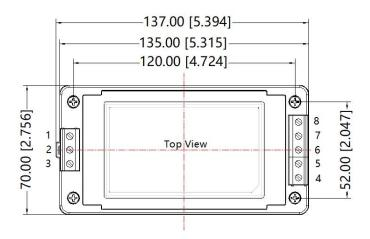
Note:

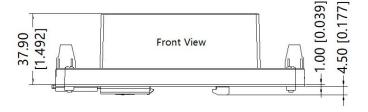
Unit: mm[inch]

Wire range: 24~12 AWG

Tightening torque: Max 0.4 N·m General tolerances: ±1.00[±0.040]

### **A4S Dimensions**





THIRD ANGLE PROJECTION



Pin-Out	
Pin	Mark
1	AC(L)
2	NC
3	AC(N)
4	+Vo
5	-Vo
6	NC
7	NC
8	NC

Note:

Unit: mm[inch]

Wire range: 24~12 AWG

Tightening torque: Max 0.4 N·m Installed on DIN RAIL TS35

General tolerances:  $\pm 1.00[\pm 0.040]$ 



#### Note:

- For additional information on Product Packaging please refer to <u>www.mornsun-power.com</u>. Packaging bag number: 58220019 (Horizontal package); 58220031 (A2S/A4S package);
- 2. If the product is not operated within the required load range, the product performance cannot be guaranteed to comply with all parameters in the datasheet;
- 3. Unless otherwise specified, parameters in this datasheet were measured under the conditions of Ta=25°C, humidity<75% with nominal input voltage and rated output load;
- 4. All index testing methods in this datasheet are based on our company corporate standards;
- 5. We can provide product customization service, please contact our technicians directly for specific information;
- 6. Products are related to laws and regulations: see "Features" and "EMC";
- 7. Our products shall be classified according to ISO14001 and related environmental laws and regulations, and shall be handled by qualified units.

### Mornsun Guangzhou Science & Technology Co., Ltd.

Address: No. 8 Nanyun 4th Road, Huangpu District, Guangzhou, China

Tel: 86-20-38601850 Fax: 86-20-38601272 E-mail: info@mornsun.cn www.mornsun-power.com

**MORNSUN®** 

MORNSUN Guangzhou Science & Technology Co., Ltd.